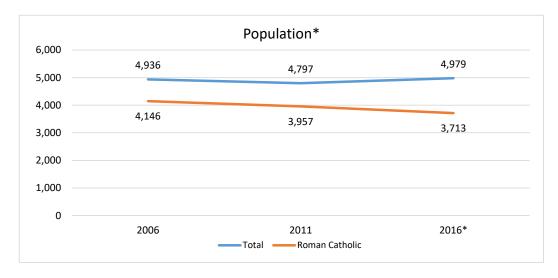


OUR PARISH AT THE SERVICE OF THE GOSPEL

'The parish is called upon to read the signs of the times, while adapting both to the needs of the faithful and to historical changes.'

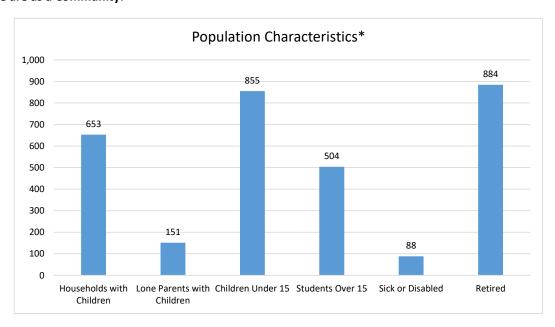
Parish: Clontarf St John

How our population has changed:



'A parish should be really in contact with the homes and lives of the people.'

Who we are as a Community:

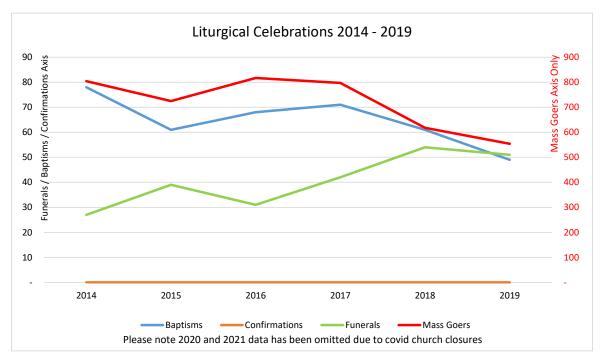


'A place of welcome and compassion.'

^{*} Please note 2016 is the last census data available.

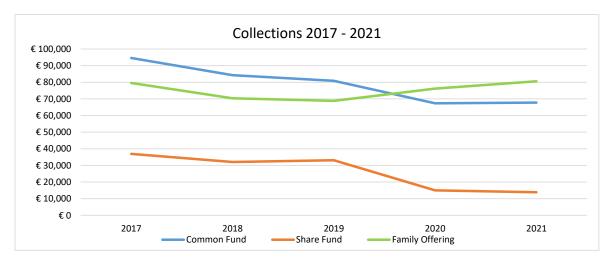
Over recent years our liturgical celebrations have included:

Clontarf St John									
Liturgical	2014	2015	2016	2017	2018	2019	% Movement		
Celebrations									
Baptisms	78	61	68	71	61	49	-37%		
Confirmations	-	-	-	-	-	-	100%		
Funerals	27	39	31	42	54	51	89%		
Mass Goers	804	725	817	797	618	554	-31%		



We have also gathered resources to support the work of the parish and the diocese:

Clontarf St John Collections	2017	2018	2019	2020	2021	% Movement
Common Fund	€ 94,599	€ 84,256	€ 80,902	€ 67,350	€ 67,758	-28%
Share Fund	€ 36,926	€ 32,057	€ 33,120	€ 15,012	€ 13,861	-62%
Family Offering	€ 79,602	€ 70,361	€ 68,822	€ 76,177	€ 80,591	1%



Deanery Map Fingal South East

